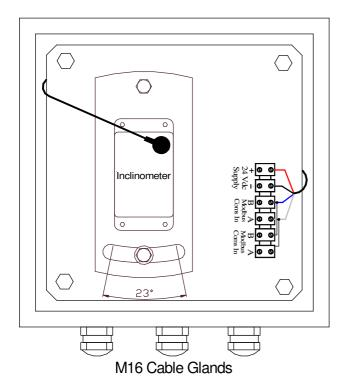




Digital Inclinometer for Vessel Trim and List measurement.

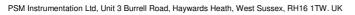




Key features

- Solid state technology no moving parts.
- Fully programmable for range of operation
- Temperature compensated from 0C to 70C
- ±0.1 accuracy, 0.01 resolution
- RS485 Modbus RTU output
- Integrates directly with PSM digital tank gaugining systems

Part of the TankWatch product group



DAT 52B Feb 2020





A solid state absolute inclinometer that senses tilt angles in a single axis.

Bulkhead mounted in the safe area and with no moving parts the unit is designed for reliable operation in demanding shipboard applications.

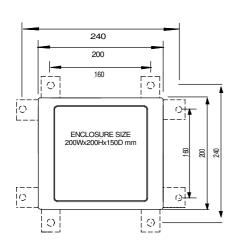
The inclinometer calculates tilt angle by sensing the acceleration from solid state accelerometers integrated into a monolithic chip.

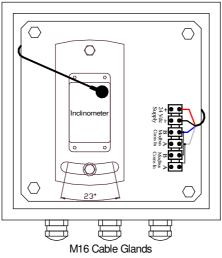
The Modbus RTU output protocol via RS485 allows direct interface to PSM's digital tank monitering systems, partnering with the ICT hyddrostatic level transmitters to provide full trim and list correction on the PSM TankView central display.

A PC Utility is provided for configuration and all parameters are stored in non-volatile memory.

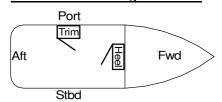
Specifications	
Power Supply	8-30V DC (Isolated supply required)
Supply Current (at 24V DC)	20mA
Operating Temperature	-10 to + 70 ℃
Digital Output	RS485 MODBUS 2 wire half duplex
Enlcosure	IP65 Epoxy coated Steel
IP Rating	IP65

Dimensions





Inclinometer Mounting Orientation



Mounting Position:
Heel Inclinometer Mounted on Forward Bulkhead.
Trim Inclinometer Mounted on Port Bulkhead.